

# QUANTITATIVE AND TRADITIONAL CLASSIFICATIONS OF BULGARIAN DIALECTS COMPARED

PETER HOUTZAGERS, JOHN NERBONNE AND JELENA PROKIĆ

*Faculty of Arts, University of Groningen, P.O.B. 716, NL-9700 AS Groningen,  
The Netherlands, h.p.houtzagers@rug.nl, j.nerbonne@rug.nl, j.prokic@rug.nl*

## **Abstract**

Dialect classification is a classical problem in traditional dialectology. In the course of the last few decades, several quantitative approaches have been suggested as solutions for this problem, one of which uses “Levenshtein distance” for measuring linguistic distances between dialects. In the present paper we shall introduce the Levenshtein algorithm as well as two methods with which the results of the measuring can be analyzed, viz. multidimensional scaling and clustering. Then we shall apply these methods to the Bulgarian language area and present a quantitative classification of Bulgarian dialects. Finally, we shall compare the classification obtained to the most widely accepted traditional Bulgarian dialect map, analyze the similarities and differences and evaluate our method.

**Keywords:** Bulgarian, dialectology, dialect geography, linguistic geography, Levenshtein distance, multidimensional scaling, clustering, dialectometry

## **1. Introduction**

The division of language areas into dialect groups is a well-known problem in traditional dialectology. The most wide-spread way of doing this is by drawing dialect borders along isoglosses or bundles of isoglosses that are considered more important than others. The choice of which isogloss(es) to use is, of course, subjective and so are the decisions in cases where isoglosses do not coincide or do not provide neat bisections of the language area. Other traditional methods, such as division based on the phoneme inventory and on speakers’ judgments, also have obvious flaws. The former often groups together large numbers of otherwise heterogeneous dialects, the latter can be argued to be subjective (albeit in another sense than the isogloss method) and to contain non-linguistic elements. Since the 1970s a growing number of scholars have intro-

duced various quantitative approaches to the determination of dialect borders, all of which have to do with counting the differences between dialects and calculating “linguistic distances” between them. The approaches differ in many ways, e.g. the selection of the data, the definition of “difference”, the way in which differences are counted and the way in which the linguistic distance is calculated.

One of these computational methods, introduced in linguistics by Kessler (1995), uses the so-called “Levenshtein distance”. Two of the present authors (Nerbonne and Prokić) have been working on applying Levenshtein distance to Bulgarian dialects since 2006.<sup>1</sup> Their work resulted in a number of possible classifications that show (mostly minor) differences according to the clustering technique and the number of classes chosen. Because the application of the Levenshtein distance to Bulgarian was partly a test of the method itself, it is relevant to compare the borders obtained with the borders on the dialect maps produced by traditional methods and to try to explain both the similarities and the differences. This was done in collaboration with the third author (Houtzagers). In this article we shall first present the data that were used for applying the Levenshtein method to Bulgarian dialects and briefly introduce the Levenshtein method itself. Then we shall present the reader with the classification of Bulgarian dialects obtained by using this method. Finally we shall compare this classification with the most authoritative map produced by traditional Bulgarian dialectology.

The project as a whole concentrates on phonetics and lexicon. In this article, we have restricted ourselves to phonetics. Only dialects spoken in the Republic of Bulgaria are taken into consideration.

## 2. The data

The data set used in this paper consists of phonetic transcriptions of 156 words collected from 197 sites all over Bulgaria (see Figure 1).

<sup>1</sup> This was part of a dialectometry project called *Buldialect – Measuring linguistic unity and diversity in Europe*, in which the universities of Groningen (The Netherlands) and Tübingen (Germany) and the Bulgarian Academy of Sciences participated and that was financially made possible by the *Volkswagen Stiftung*.

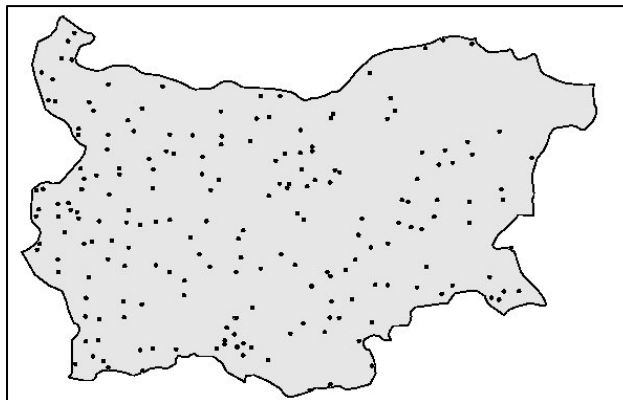


FIGURE 1: DISTRIBUTION OF THE SELECTED 197 SITES.

The main source of the data was the *Archive of the Ideographic Dialect Dictionary of Bulgarian* of the University of Sofia that was initiated during the 1950s by professor Stojko Stojkov, at that time the leading expert in the field of Bulgarian dialectology.<sup>2</sup> Part of the project was the digitalization of the selected data.

The main criterion for word selection in the *Buldialect* project was availability: the words in the data set are frequent words that are collected from all, or almost all of the 197 sites. Only words which were expected to show some degree of variation were included. Another important criterion for word selection was the balance between various phonetic features present in the data set. For example, the reflexes of the Old Bulgarian<sup>3</sup> vowels that show dialectal variation

<sup>2</sup> The 197 sites were selected in such a way that the geographical distribution was as even as possible. From the dotless areas in Figure 1 no data were available. These empty areas are essentially the same as those in the *Bulgarian Dialect Atlas* (see the introductory part and the first map of each individual volume of BDA), which also appeared under Stojkov's leadership. Stojkov chose not to include villages with a population that was either dialectally heterogeneous or that had migrated to its present dwelling-place from other parts of Bulgaria. The data for the *Archive* were collected according to the same principles as those for BDA. For instance, the informants used were the oldest inhabitants of the village in question under the strict condition that they were born locally, with a preference for women. For more details concerning the data collection see BDA I, 8-9. A description of the *Archive* can be found in Stojkov and Mladenov 1969.

<sup>3</sup> Although Stojkov assumes that in the ninth century Bulgarian already showed certain dialectal differences, he derives the actual dialects from "Old Bulgarian" (*starobălgarski ezik*), the language of the oldest Bulgarian written records, which all date from well after the ninth century (cf. Stojkov 1993, 56). Kočev et al. (ed.) 2001 (henceforth abbreviated 'OT') do the same thing (see OT, 27 and almost all phonetic maps in OT). For the present study this is hardly a problem,

are represented with the same or nearly the same number of words. Below we present a list of the 39 different dialectal features that are represented in the chosen 156 words. A more detailed description of the features can be found in Prokić et al. (2009).

1. Reflexes of *jat*, e.g. [xl<sup>1</sup>ap]<sup>4</sup> vs. [xlep] ‘bread’;
2. Reflexes of the sequences *\*ja*, *\*ča*, etc. Example: [of<sup>1</sup>tʃar] vs. [of<sup>1</sup>tʃer] ‘shepherd’;
3. Presence or absence of initial prothetic [j], e.g. [ʼagne] vs. [ʼjagne] ‘lamb’;
4. Presence or absence of [j] before front vowels, e.g. [ko<sup>1</sup>je] vs. [ko<sup>1</sup>e] ‘which’ (neuter singular);
5. Elision or no elision of [j], e.g. [ʼneja] vs. [ʼnea] ‘she’ (accusative);
6. Reflexes of the back nasalized vowel, e.g. [mɤ̃] vs. [maʃ] vs. [muʃ] ‘man’;
7. Reflexes of the front nasalized vowel, e.g. [zet] vs. [z<sup>1</sup>ɔ̃t] vs. [z<sup>1</sup>ɤ̃t] ‘son-in-law’;
8. Reflexes of back *jer*, e.g. [dɤ̃ʃt] vs. [doʃt] vs. [daʃt] ‘rain’;
9. Reflexes of the front *jer*, e.g. [ʼtɤ̃ŋko] vs. [ʼteŋko] vs. [ʼt<sup>1</sup>ɔ̃ŋko] ‘thin’ (neuter);
10. Choice of the vowel inserted between the two last consonants in *\*vjatr* ‘wind’ and *\*ogn* ‘fire’, e.g. [ʼvjatɤ̃r] vs. [ʼveter];
11. Presence vs. absence of vowel reduction in unstressed syllables; results of vowel reduction if present, e.g. [ʼpepel] vs. [ʼpepil] vs. [ʼpep<sup>1</sup>ɤ̃l] ‘ashes’;
12. Reflexes of *jery* (Old Bulgarian *\*y*), e.g. [e<sup>1</sup>zik] vs. [e<sup>1</sup>zɪk] ‘tongue’;
13. Rounding or no rounding of vowels in e.g. [ʒif] vs. [ʒuf] ‘alive’;
14. Unrounding or no unrounding of vowels in e.g. [kl<sup>1</sup>utʃ] vs. [klitʃ] ‘key’;
15. Presence or absence of alternation [o]-[e] in e.g. [se<sup>1</sup>lo] ‘village’ vs. [vɤ̃<sup>1</sup>ʒe] ‘rope’;
16. Presence or absence of vowel elision, e.g. [ʼrapta] vs. [ʼrabota] ‘work’;
17. Presence or absence of change by analogy in such cases as [ʼdole] from [ʼdolu] ‘down’ (by analogy with [ʼgore] ‘up’);
18. Reflexes of syllabic liquids, e.g. [vɤ̃lk] vs. [vlɤ̃k] vs. [vɪk], vs. [vuk] ‘wolf’;
19. Reflexes of *\*tj*, *\*dj* e.g. [ʼleʃta] vs. [ʼleʃtʃa] vs. [ʼletʃa] vs. [ʼletsa] ‘lentil’;
20. The fate of the original initial cluster *\*čr* + following vowel *\*ɔ* or *\*ě* in words like [tʃer<sup>1</sup>ven] vs. [tsɤ̃r<sup>1</sup>ven] ‘red’;
21. Presence or absence of epenthetic [l] in e.g. [ze<sup>1</sup>mɪ<sup>1</sup>a] vs. [ze<sup>1</sup>m<sup>1</sup>a] ‘land’;

if we see the reference to “Old Bulgarian” merely as a way of designating the segments that differ in the respective dialects.

<sup>4</sup> Between square brackets we shall use the IPA. When referring to Old Bulgarian forms we shall use a notation in Latin script that is widely accepted in Slavic historical linguistics. Standard Bulgarian forms will be spelled according to the accepted orthography and transliteration.

22. Presence or absence of the two voiced affricates [dz] and [dʒ], e.g. [dzve'zda] vs. [zve'zda] 'star';
23. Palatalization or not of [l] and [n] in [pone'deɫ'nik] vs. [pone'del'nik] 'Monday', [ɫ'agn'e] vs. [ɫ'agne] 'lamb';
24. Results of palatalization of \*st, \*zd in words corresponding to Standard Bulgarian [ɫ'gosti] 'guests'; [ɫ'grozde] 'grapes', e.g. [ɫ'gosje], [ɫ'gojse]; [ɫ'grosje], [ɫ'grojze];
25. Presence or absence of simplification of the clusters \*str, \*zdr, e.g. [se'sra] vs. [se'stra] 'sister';
26. Presence or absence of epenthesis of [t], [d] in the clusters \*sr, \*zr, e.g. [ɫ'str'ada] vs. [ɫ'sr'ada] 'Wednesday';
27. Existence or nonexistence in the dialect of a voiceless velar fricative, e.g. [xɫ'ap] vs. [ɫ'ap] 'bread';
28. Existence or nonexistence in the dialect of a voiceless labiodental fricative, e.g. [ɫ'furna] vs. [ɫ'xurna], [ɫ'vurna], etc. 'oven';
29. Preservation or loss of \*v before rounded vowels, e.g. [vol] vs. [ol] 'ox';
30. Presence or absence of prothetic [v] before rounded vowels, e.g. [ɫ'vogɣn] vs. [ɫ'ogɣn] 'fire';
31. Devoicing or not of voiced obstruents in certain positions, e.g. [of'tsa] vs. [ov'tsa] 'sheep', [dop] vs. [dʒob] 'pocket';
32. The form of the preposition \*vъ and the prefix \*vъ-, e.g. [ɫ'vlizam] vs. [uɫ'i-zam] 'enter';
33. Various assimilations and dissimilations, e.g. [of'tsa] vs. [os'tsa] 'sheep';
34. Nonsystematic changes in individual words, e.g. [ɫ'vetʃe] v.s [ɫ'vetse] 'already';
35. Morphophonemic alternations or suffixes connected with the formation of secondary imperfective verbs, e.g. [ɫ'vlizam] vs. [ɫ'vɫ'azam] vs. [ɫ'vɫ'avam] 'enter' (imperfectives corresponding with perfective [ɫ'vɫ'aza]);
36. Form of certain grammatical endings, such as that of the first person plural in all tenses, e.g. [ɫ'b'axme] vs. [ɫ'bexmo] 'be' (past tense first person plural);
37. Choice of the suffix in certain nouns that originally belonged to the *n*-stem paradigm, e.g. [ɫ'kamɣk] vs. [ɫ'kamik] vs. [ɫ'kamen] 'stone';
38. Form of certain words, among others the words for 'you' (plural or polite) and 'then', e.g. [ɫ'vie] vs. [vi] vs. [ve] 'you', [to'gava] vs. [to'gas] vs. [te'gaj] 'then';
39. Stress in certain bisyllabic forms, e.g. [ɫ'vino] vs. [vi'no] 'wine'.

A full list of the words used may be found in Appendix A.

### 3. Levenshtein distance

The Levenshtein algorithm is an algorithm used to measure the differences between two strings (Levenshtein 1965). In its simplest version – which is applied in this paper – the distance between two strings is the smallest number of insertions, deletions, and substitutions needed to transform one string into the other. For example, in order to align the two word transcriptions presented in Figure 2, we would need four operations: [r] would have to be replaced with [r<sup>j</sup>], [e] would have to be deleted, [n<sup>j</sup>] would have to be replaced with [n] and [e] with [i]. Every operation is assigned the same value, namely 1. This means that the distance between these two pronunciations is 4. Every sequence is represented as a series of phones which are not further defined. As a consequence, the pair [r - r<sup>j</sup>] counts as different to the same degree as the pair [e - i].<sup>5</sup>

The transcriptions shown in Figure 2 were aligned based on the following principles: (a) a vowel can be aligned only with another vowel; (b) a consonant can be aligned with another consonant, a sonorant or one of the semivowels [j] and [w].

We align all the word transcriptions in the way described above, calculating the distances between each pair of related words in each pair of sites.<sup>6</sup> This calculation yields distances between each pair of sites in the following way. The distance between two sites is the mean of all word distances calculated for those two sites. The final result is a distance matrix that contains the distances between each two sites in the data set. This matrix is further analyzed using multi-dimensional scaling and hierarchical clustering, which will be described in the next section.

<sup>5</sup> In more complicated versions of the algorithm, a segment distance table may be employed, which allows the linguist to specify variable costs that may be incurred per operation depending on the phonetic or phonological segments involved, and this is important when seeking to detect sound correspondences. However, Heeringa (2004, 186) has shown that in the aggregate analysis of dialect differences, in which one attempts to measure how dissimilar one entire variety is to another (but crucially without attempting to ascertain which differences are most important), more detailed feature representation of segments does not improve the results obtained by using simple phone representations. Another motivation for using simple phone representations is to keep the analysis as robust as possible, without going into the language specific details of feature representation(s). We have also confirmed the finding that the rough measure is sufficient for comparing varieties as wholes in a more general study (Heeringa et al. 2006).

<sup>6</sup> We note that certain imperfectly matching correspondences will occur often, e.g. [ɛ] and [æ]. Wherever these mismatching correspondences occur within the set of 156 words in the sample, they will contribute to the aggregate difference. Thus frequent mismatching correspondences contribute disproportionately in comparison to infrequent ones. This results in an implicit “weighting” reflecting the frequency with which segments are encountered, but we note that it is an open question whether this in turn reflects dialect differences well (as perceived by dialect speakers).

s	i	r	e	n <sup>j</sup>	e
s	i	r <sup>j</sup>	-	n	i
<hr/>					
		1	1	1	1

FIGURE 2: ALIGNMENT OF TWO WORD TRANSCRIPTIONS. THE DISTANCE IS 4.

#### 4. Classification of Bulgarian dialects using Levenshtein distance

The result of measuring the pronunciation distance of each pair of words in the 156-word sample is a set of more than 19,000 varietal distances – one for each pair of varieties. We organize these in a site  $\times$  site table, but one which is too large to be appreciated via visual inspection. We turn therefore to statistical techniques for analyzing the distances. Multidimensional scaling (henceforth also “MDS”) is a dimension-reduction technique which takes as input a set of points and (abstract, e.g. linguistic) distances among them (Kruskal and Wish 1978). MDS then proposes a set of dimensions and coordinates for each input point so that the (abstract) distances are approximated as well as possible.

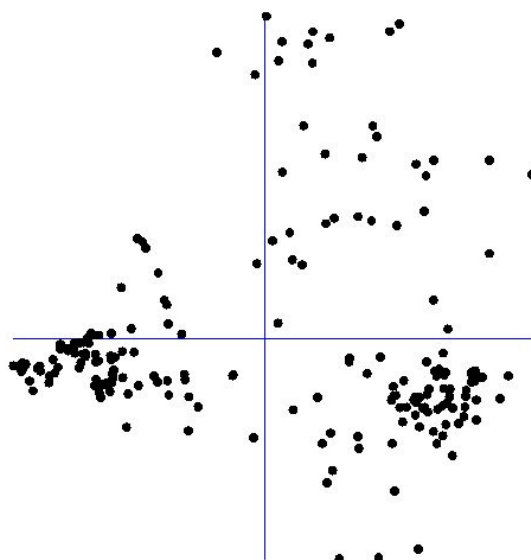


FIGURE 3: EXAMPLE OF MDS.

Unlike clustering (see below), MDS results are stable so they form an interesting standard against which we may examine the results of clustering. Since in

the Bulgarian data, 92.4% of the variation could be explained by the first two dimensions, we may conveniently examine the two-dimensional MDS reconstructions (scatterplots) in order to visualize the data, in particular looking for separation of the clusters (Legendre and Legendre 1998). In MDS plots, dissimilar objects are plotted far from each other and similar objects are close. In Figure 3 an example of MDS is given: each dot represents one of the 197 sites studied in this project. The figure shows that the linguistic distances from a given dialect to its linguistically closest neighbours vary greatly.

Clustering is the process of partitioning a set of objects into groups (Manning and Schütze 1999). The goal of cluster analysis is to find structure in the data by detecting and grouping together similar objects. In dialectometry, cluster analysis is frequently used to analyze the distances between sites and detect dialect regions by grouping the sites that share linguistic features. In this research, we proceed from the distance matrix obtained using Levenshtein algorithm described in the previous section and analyze it with a hierarchical clustering algorithm called WPGMA (Weighted Pair Group Method using Arithmetic Averages). A detailed description of this algorithm and some alternative clustering techniques, tested on the same data set used in this research, can be found in Prokić and Nerbonne 2009. All hierarchical clustering algorithms proceed from a distance matrix, repeatedly choosing the two closest elements and fusing them. They differ in the way in which distances are recalculated from the newly fused elements to the others. In this research we present the results of the two-way and six-way divisions of the data done by WPGMA algorithm. We chose for a two- and a six-way division in order to be able to compare the results obtained with those of the traditional division of the Bulgarian dialect area. As we shall see below (section 5), the traditional division distinguishes two main dialect groups, that can be further divided into six subgroups.

The results of the WPGMA algorithm can be seen in Figure 4. The main division of the sites is into eastern and western varieties. The six-way division of the sites shows four main dialect areas: eastern, western, southern (in the area of Rhodope Mountains) and a transitional zone at the border with Serbia. The southern group of dialects is further divided into smaller groups, which indicates that this group of dialects is more heterogeneous than the other three.



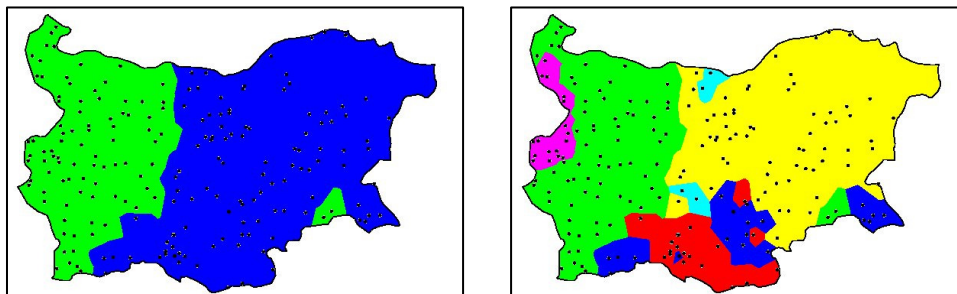


FIGURE 4: TWO- AND SIX-WAY DIVISION USING THE WPGMA ALGORITHM.

Previous study (Prokić and Nerbonne 2009) has shown that if other clustering and statistical techniques are applied on the same data set, the same eastern, western and southern groups are identified that we see in Figure 4. However, some well established hierarchical clustering techniques do not distinguish the transitional zone at the border with Serbia. An example is the technique called UPGMA (Unweighted Pair Group Method using Arithmetic Averages).

In this paper we will investigate the reasons for the different results obtained by quantitative techniques when compared to traditional scholarship. If such differences occur, it is of course relevant to check whether the distribution of the phonetic features present in our data set corresponds well with the phonetic features responsible for the traditional dialect divisions. Another potential explanation for differences in classification is the possibility that some of the dialect areas defined in traditional atlases do not have a strong basis in the linguistic features. There is also a possibility that differences are due to the techniques we use. Because traditional and quantitative classifications need not coincide, we shall also pay attention to notable similarities between the two.

## 5. Comparison with traditional classification

### 5.1 Stojkov's classification

By far the most widely known and most authoritative classification of Bulgarian dialects is the one published by Stojkov (1968<sup>2</sup>, 291)<sup>7</sup> and reproduced in Figure 5.<sup>8</sup>

<sup>7</sup> The map in this second edition of *Bălgarska dialektologija* is essentially the same as the one in the first edition (Stojkov 1962) with some refinements as to the subdivision of the eastern Bulgarian dialects. It appears unaltered in the 1993 and 2002 editions.

<sup>8</sup> Stojkov was well aware how problematic it was to classify dialects in a satisfactory way and even called it “an extraordinarily difficult and almost impossible task” (1993, 81).

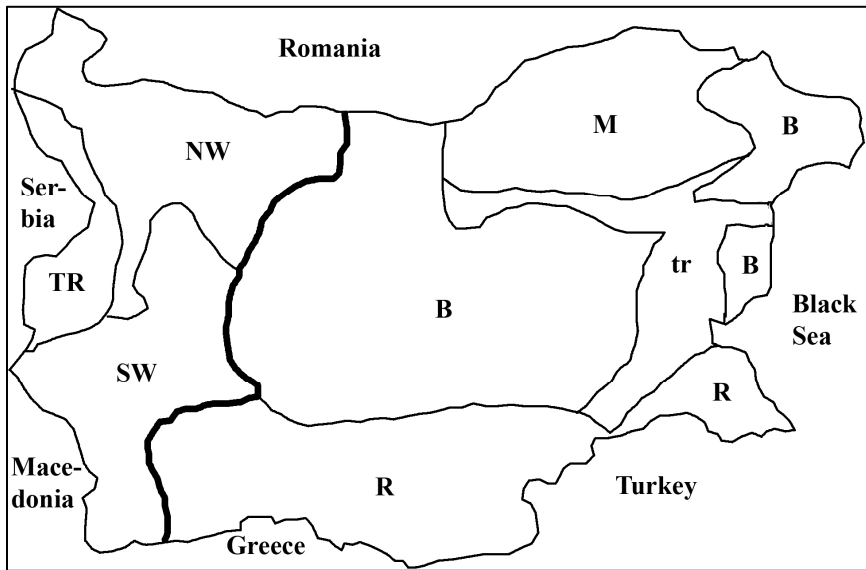


FIGURE 5: TRADITIONAL DIVISION OF BULGARIAN DIALECTS  
(AFTER STOJKOV 1968, 291).

Abbreviations: NW – northwest, SW – southwest, TR – transitional (between Bulgarian and Serbian), B – Balkan dialects, M – Moesian, R – Rupian, tr – transitional (between Balkan, Moesian and Rupian dialects).

The starting point for Stojkov’s classification is the reflex of the Old Bulgarian phoneme *\*ě* (*jat*).

(a) West of the thick line the reflex of *jat* is [e] except before a syllable containing a front vowel, east of the thick line it is [a] or a low variant of [e]. Before [a] or a very low variant of [e], a preceding consonant is usually palatalized. Example: [bel] ‘white’ (masculine singular) vs. [bʲal], [bʲæl] or [bɛl]. The western dialects are subdivided into northwest and southwest, according to the reflex of the Old Bulgarian back nasal *\*ǫ* > [ə] or [a], e.g. [zɤp] vs. [zap] ‘tooth’ (Standard Bulgarian *zǎb*).<sup>9</sup> There is also a transitional area with *\*ǫ* > [u] and several other traits that make it transitional to Serbian.

(b) East of the thick line there is a division based on the reflex of *jat* before a syllable containing a front vowel: in the south and southeast (abbreviated R from *Rupski govori* ‘Rupian dialects’) the reflex is [a], [æ] or [ɛ], in the north it is [e]. Example: [bʲali], [bʲæli] or [beli] ‘white’ (plural) vs. [beli].<sup>10</sup> The north-

<sup>9</sup> The vowel spelled *ǎ* is pronounced [ə]. The word-final consonant (spelled *b*) is unvoiced.

<sup>10</sup> The *jat* isogloss described under (a) more or less neatly splits up the Bulgarian language area in two continuous parts and it almost fully coincides with the dialect border shown on the map. The *jat* isogloss under (b), however, divides the Bulgarian language area into several discontinuous parts. As a matter of fact, the northeast corner has the same reflex of *jat* as the south.

ern part of the east Bulgarian area is subdivided into Balkan and Moesian dialects, the former of which are discontinuous. About the distinction between Balkan and Moesian dialects see section 5.2.3 below. There are also transitional dialects between Balkan and Moesian and between Balkan and Rupian dialects.

## 5.2 Comparison

If one does not count the transitional dialects in the east, Stojkov's classification distinguishes six dialect groups. Moreover, it attaches greater importance to the split between east and west than to the other divisions of the Bulgarian language area. Therefore it can easily be compared to the two- and six-way quantitative divisions presented above. In Figure 6 we projected Stojkov's boundaries (Figure 5) on the quantitative maps (Figure 4). The areas obtained by using the Levenshtein distance can be recognized by the colours (in the printed version of this journal: different types of shading).

Figure 6 shows both similarities and differences between Stojkov's map and the quantitative maps. Differences are present wherever the transitions between different colours/types of shading do not coincide with the black lines. In the remainder of section 5 we shall discuss and try to explain the most important similarities and differences.<sup>11</sup>

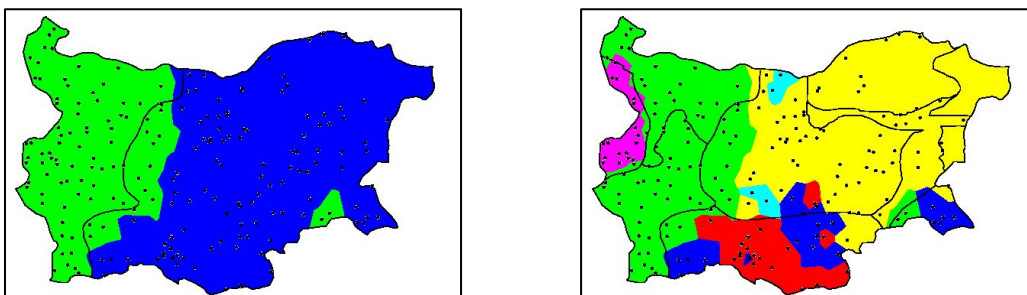


FIGURE 6: QUANTITATIVE 2- AND 6-WAY CLASSIFICATIONS (COLOURS/SHADING) WITH TRADITIONAL BOUNDARIES PROJECTED ON THEM (LINES).

The boundary between the southern and the non-southern eastern dialects shown on the map therefore represents a simplification of the actual linguistic facts.

<sup>11</sup> We have restricted ourselves to differences involving more than three sites.

### 5.2.1 West vs. east

The division between west and east, which was the starting point for Stojkov's classification, roughly agrees on both maps. Moreover, if we compare the WPGMA maps given in Figure 4 with the other quantitative maps, we see that the east-west boundary constantly appears at the highest (two-way) clustering level and stays identical on every map, independently of the type of clustering. However, the middle of the east-west boundary on the quantitative maps runs east of Stojkov's. Two questions arise:

(a) How can we explain that a boundary so similar to Stojkov's *jat*-boundary, which in principle is based on a single isogloss, shows so much stability on the quantitative maps?

(b) How can we explain the difference between the boundary on the quantitative maps and Stojkov's?

Both questions can be answered relatively simply if we examine the phonetic maps of OT.<sup>12</sup> From these maps it becomes clear that Stojkov's *jat*-boundary forms part of a bundle of 48 isoglosses (this is the number of relevant maps in OT). The isoglosses reflect a great variety of phonetic characteristics, represented in 101 words in the data.

Examples:

- (1) Reflexes of *jat* in specific positions;
- (2) Presence vs. absence of mixture of the reflexes of the two *jers* and the two nasal vowels;
- (3) Vowel reduction phenomena;
- (4) Presence vs. absence of epenthetic *l*;
- (5) Change of *\*d'*, *\*t'* into *g'*, *k'*;
- (5) Reflexes of *\*lb*, *\*lb* and syllabic *\*l*;
- (6) Presence vs. absence of the changes *\*a* > [e] in certain positions;
- (7) Presence vs. absence of the change *\*dn* > [nn].

This bundle runs from north to south and occupies a broad strip of the Bulgarian dialect map. It contains more isoglosses to the east than to the west of the *jat*-boundary, reflected in 37 and 27 words, respectively.<sup>13</sup> The number of isoglosses accounts for the stability of the *jat*-boundary on the quantitative maps. The difference in geographic location of the boundary on the quantitative maps

<sup>12</sup> As far as the dialects within the Bulgarian state borders are concerned, this atlas is for the most part a condensed edition of BDA. When referring to maps in OT, we shall use the letters "F" and "A" for maps that regard phonetics and accentology, respectively.

<sup>13</sup> East and west are divided by 48 isoglosses. 24 of these run more to the east than the *jat*-boundary, 9 more to the west. But more important for this discussion is the number of words in the data set that show the relevant characteristics. Some isoglosses are not represented in the data and others are represented several times.

as compared to Stojkov's is in all probability due to the fact that on average the isoglosses in this bundle run slightly east of Stojkov's *jat*-boundary.

### 5.2.2 Southeast vs. northeast

Another similarity between the traditional map and the quantitative ones is the split between northeast and southeast, that is between north and south, east of the border discussed in the previous section (in terms of Figure 5: the split between the Rupian dialects on the one hand and the Moesian and Balkan dialects on the other). This split appears in the three-way clustering for all three clustering techniques used. From the four-way clustering onward, two of the three clustering techniques show a further splitting up of the southeastern area into subareas. This confirms the impression we get from Figure 6, viz. that the southeast is much less of a unity than the northeast.

If we examine the phonetic and accentual maps in OT, we see the same picture. There are many maps on which southeastern dialects differ from surrounding dialects, but more often than not this applies only to part of the southeast. Moreover, if one compares these maps among themselves, the parts of the southeast that distinguish themselves from their surroundings are not constant in any way and very often the relevant characteristic is shared by (sometimes considerable) areas outside the Rupian territory, especially by varying noncontingent areas in the northeast. For instance, on maps OT F 40-46 – which show reflexes of *jat* in the word *dve* (Standard Bulgarian) 'two' and in certain verbal endings (whether or not contracted with following *\*a* or *\*aa*) – we see a geographically nonconstant central area within Rupian that differs from its immediate surroundings but shows linguistic similarities with varying subareas elsewhere, mostly to the east and northeast. But there are also maps on which a larger part of the southeast or even the whole southeastern area distinguishes itself from the northeast. We shall give two examples:

- (1) OT F 9: presence of epenthetic [ə]<sup>14</sup> in such *l*-participles as Standard Bulgarian *pekla* (feminine) 'bake' ([<sup>l</sup>pekəla]). This characteristic is shared by most (but not all) of the southeast and two noncontingent areas in the northeast.
- (2) OT F 19: absence of a vowel in the verbal root *\*tək-* (Old Bulgarian) 'weave'. The whole southeast is opposed to the northeast here, but it shares its characteristic with the entire west.

We summarize that the impression one gets from the righthand map in Figure 6 (a heterogeneous southeastern area opposed to a much less heterogeneous northeastern one) corresponds with the impression one gets when comparing the phonetic and accentual maps in OT.

<sup>14</sup> Notated ь in OT.

### 5.2.3 Stojkov's Moesian dialect

On the rightmost map of Figure 6 we also see a major difference between the quantitative and the traditional map: on the former the north-eastern dialects form one large group, whereas Stojkov distinguishes a Moesian group in the north. This difference between the two maps is not difficult to explain. Stojkov (1968, 69) mentions four phonetic features that he considers characteristic for the Moesian dialects:

- (1) *jat* is reflected as [a], [æ] or [ɛ] according to the phonetic environment, e.g. [bʲal] 'white' (masculine singular) vs. [bɛli] (plural), cf. section 5.1 above.
- (2) The reflex of the Old Bulgarian back *jer* has a 'velarized' phonetic realization.
- (3) Change of the consonant cluster \**dn* into [nn], e.g. [ˈglanna] 'hungry' (feminine singular), cf. Standard Bulgarian *gladna*.
- (4) Nonexistence of the consonants *f* and *x*, e.g. [ˈodi] 'he goes', [səuˈsem] 'entirely', cf. Standard Bulgarian *xodi, sǎvsem* (the third segment is realized as [f]).

However, if we consult OT and BDA we find that the former three distinguishing characteristics for the Moesian dialects are not supported by the maps. (Ad 1) [bʲal] is common to almost the whole area east of the *jat* boundary (OT F 34); [bɛli]/[bʲɛli] is found in only a few locations within and many outside the area labelled as "Moesian" by Stojkov (OT F 35). In other words, it is far from being typically Moesian.

(Ad 2) Neither in OT nor in BDA do we find any maps distinguishing a "velarized" articulation of the vowel in question. In the phonetic data of the present project "velarized" realization of former back *jer* is not found.

(Ad 3) On OT map 166 we see that the eastern half of the Moesian dialects shares this characteristic with (more than) the eastern half of Bulgaria.

(Ad 4) With respect to the fourth characteristic (nonexistence of *f* and *x*) we sometimes do find a map on which an area is visible that remotely resembles that of the Moesian dialects (OT maps 135-141). In almost all cases the relevant characteristic is shared with significant areas to the east, west or south. The data set of the project contains 23 potentially relevant words. If we limit ourselves to these words and to the relevant segments of the words, we see that 15 words show an isogloss that runs more or less along the boundary of Stojkov's Moesian area. These 15 isoglosses are combined in Figure 7.<sup>15</sup> The remaining 8 words do not show such an isogloss. As we see on Figure 7, even if we focus on the relevant segments of these 15 selected words, the isoglosses do not only delineate Stojkov's Moesian area but other parts of Bulgarian as well.

<sup>15</sup> The northeast corner of Bulgaria is not distinguished from the Moesian area as it is on Stojkov's map, but this is not surprising: there are no data from that area.

We conclude that as far as phonetics is concerned there is not enough evidence for distinguishing a Moesian dialect area. Three out of four phonetic characteristics are not visible on the traditional maps either, the fourth is sporadically present on the traditional maps and shows on the quantitative maps if one focuses on the relevant segments of the relevant words (15 out of 156). Apparently this signal is not strong enough to surface when the data as a whole is taken into account.

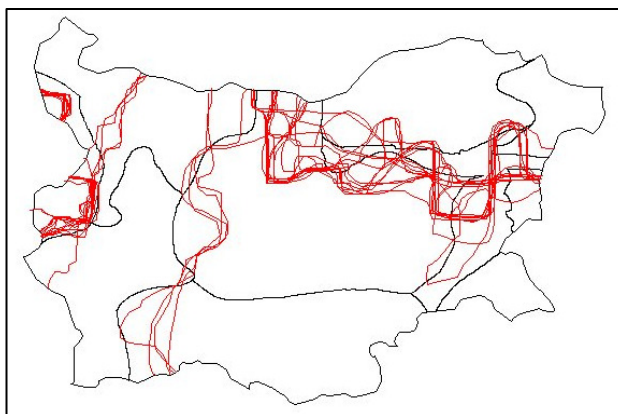


FIGURE 7: ISOGLOSSES OF THE RELEVANT SEGMENTS OF THE 15 SELECTED WORDS DISCUSSED IN SECTION 5.2.3.

#### 5.2.4 Northwest vs. southwest; Stojkov's TR zone

As we see in Figure 5 above, Stojkov's map divides the western dialects into a thin Serbian transition region (TR) in the northwest, and then further subdivides the rest into a northern (NW) and a southern (SW) regions. The quantitative maps, however, do not reliably recognize the TR zone,<sup>16</sup> and never recognize the NW-SW division.

These divergences between the quantitative and the traditional maps are more surprising than the others discussed above, as Stojkov justifies both divisions under discussion by referring to a considerable number of phonetic isoglosses.

With respect to the split NW vs. SW the phonetic characteristics concern:

(1) The reflexes of back *jer* in specific phonetic environments or in specific words;

<sup>16</sup> WPGMA maps do (see Figure 6 in section 5.2), but maps based on other clustering algorithms such as UPGMA do not.

- (2) The reflexes of front *jer*;
- (3) The reflexes of the back nasal;
- (4) Presence or absence of mixture of reflexes of back and front nasal;
- (5) Reflex of *jat* in *cjal* (Standard Bulgarian) ‘whole’ (masculine singular) and *celi* (plural);
- (6) Final *o* or *e* in such words as *naše* (Standard Bulgarian) ‘our’ (neuter singular);
- (7) Presence or absence of the second *j* in *jajce* (Standard Bulgarian) ‘egg’.

These characteristics are presented on 21 different maps in OT and are present in 21 words in the data.<sup>17</sup>

Stojkov distinguishes his TR dialects on the basis of the following characteristics:

- (a) The reflexes of back and front *jer* in specific phonetic environments or in specific words;
- (b) Reduction or not of front *jer* in the suffix of such words as *žaden* (Standard Bulgarian) ‘thirsty’;
- (c) The reflexes of the back nasal in specific words;
- (d) Reflexes of Old Bulgarian *\*tj*, *\*ktj* and *\*dj* in general and in specific words;
- (e) palatalized or nonpalatalized *l* in such words as *bolna* (Standard Bulgarian) ‘ill’ (feminine singular);
- (f) Labialization or not of *e* in certain phonetic environments;

The characteristics given here are presented on 16 different maps in OT and are present in 22 words in our data.

In Figure 8 below we see the isoglosses for the 21 words from the data set that show the relevant characteristics for the split NW vs. SW (nrs. 1-7 above in this section). For each word only the relevant phoneme is taken into consideration.<sup>18</sup> We could show a similar isogloss bundle for the distinguishing characteristics of the TR dialects (nrs. a-f above in this section) but we shall not do so for reasons of space.

The existence in our own data of an isogloss bundle between the northwest and the southwest leads us to ask why the feature differences are not reflected in consistent differences in the final analyses.

<sup>17</sup> On these maps it is often the case that the NW (more rarely the SW) shares its characteristic with part of the dialects to the east (east of the *jat*-boundary), but this is not a problem since the split between east and west is undisputed.

<sup>18</sup> The map not only confirms Stojkov’s division into northwest and southwest, but part of the isoglosses also delineates Stojkov’s TR dialect area. In addition, the same features confirm the east-west *jat*-boundary in the center of the country. In the north, the *jat*-boundary is strengthened by only two of the 21 features



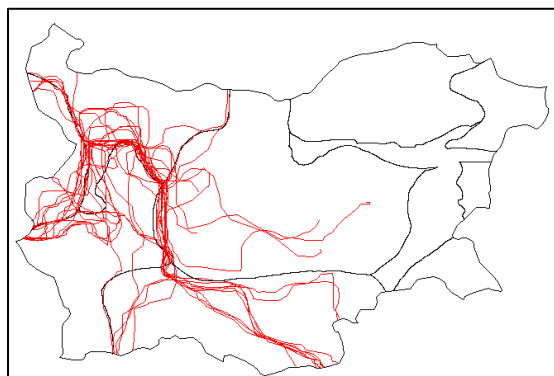


FIGURE 8: ISOGLOSSES OF THE 21 WORDS THAT SHOW A NORTHWEST-SOUTHWEST SPLIT. ONLY THE RELEVANT SEGMENT OF EACH WORD HAS BEEN TAKEN INTO ACCOUNT.

We shall try to shed some light on this matter by showing and analyzing some MDS plots. We shall examine the entire western region together, i.e. addressing both the question of Stojkov's TR zone and his proposed NW-SW split.



FIGURE 9. LEFT: GEOGRAPHICAL LOCATION OF STOJKOV'S NW, SW AND TR DIALECTS. RIGHT: MDS PLOT OF THE LINGUISTIC DISTANCES BETWEEN THOSE DIALECTS.

Figure 9 shows an MDS plot of all of the western varieties, where Stojkov's NW group is marked by triangles, the SW group by boxes and the TR group by circles

The MDS plot clarifies that the TR group has a relatively distinct core, but that there are varieties intermediate between the TR varieties and the other western varieties. The region in the MDS plot between the TR group and the rest of the western dialects is not empty, as it would be if there were a substantial categorical division between the TR varieties on the one hand and the rest of the western varieties. In this case we are inclined to accept Stojkov's division, but note that is not a matter of very distinct subsets, but rather two groups with some intermediate cases. We identify the problem in the clustering procedures, which are easily confused when the space between clusters is occupied as it is here.

If we now turn to the remaining western dialects in the MDS plots, again examining Figure 9, we note that, while the SW varieties (squares) occupy a fairly compact section of the linguistic plane, the NW varieties (triangles) are comparatively diverse. This means that while it is possible to distinguish north and south, the decision of where to separate them will necessarily be arbitrary. These two groups are less clearly separated in the MDS plot. Our tentative conclusion is that the distinction is less clearly reflected in the data. Let us examine this more closely.

We attempt to focus on this issue by examining first, the aggregate distances based on just the words in which the relevant features appear, and second, the aggregate distances based on just the single segments themselves. The MDS plots are found in Figure 10.




FIGURE 10: MDS PLOT OF WESTERN DIALECTS BASED (LEFT) ON ALL 156 WORDS, (CENTER) FOCUSING ON THE 21 WORDS SHOWING THE RELEVANT FEATURES AND (RIGHT) ON THE 21 SEGMENTS THEMSELVES.

The MDS plot on the left in Fig. 10 is repeated from Fig. 9. We concluded in discussing it there that a core of the TR dialects could be identified even though some dialects in the area were not easily distinguished from the other western varieties. When we focus on just the 21 sounds Stojkov uses as a basis, we obtain a situation shown on the right, where all three regional varieties are clearly distinct. We note that there are borderline cases even in this very focused view, shown by the single triangle within the group of squares (village of Kreta, Vraca province), and the two circles which are closer to the squares than to the other circles. These are the villages Bučin proxod (Sofia province) and Velkovci (Pernik province). The MDS plot in the middle reflects the Levenshtein distances between the 21 words in which Stojkov's features appear, without focusing on the relevant segments. We include it here to show how the other information in the words tends to cloud the neater classification on the right.

With respect to our central question concerning the reason for the difference between the quantitative and the traditional divisions of Bulgarian dialects, we conclude first that the TR varieties are largely, but not consistently distinct from the other western varieties. Our clustering algorithms are not up to the task of consistently identifying the TR varieties as a distinct group. Second, we may discern a distinction between the NW and SW varieties along traditional lines in our data, but the distinction is clouded by a large number of features that are not distributed according to the north-south division.

## 6. Conclusion

Our goal in this paper was to compare traditional and quantitative classifications of Bulgarian dialects. We drew on Stojkov's authoritative work for our views on traditional classification, and we used a simple version of Levenshtein distance to provide a base for a quantitative view. The general lines of the two views of the Bulgarian dialect landscape are similar. Both see the language area dominated by an east-west division – Stojkov's *jat* line, and both identify the Rupian south as a third most significant area. The quantitative work located the *jat* line slightly to the east of where Stojkov had drawn it, and it failed to identify anything like his Moesian area. In both of these cases we find for the quantitative work, and conclude that it improves on Stojkov's.

Assuming that Levenshtein distance is yielding a probative measure of aggregate pronunciation differences, we relied on multidimensional scaling (MDS) to visualize the more than 19,000 distances between the pairs in our 197-site sample, encouraged by the fact that over 92% of the variation is captured in the first two dimensions. This allowed us to see that the Rupian area is much more diverse than either the east or the west in the north. We noted that while it is possible to distinguish the Rupian varieties in the two-dimensional MDS plots, there is essentially no clear margin distinguishing them, which

means that the exact demarcation will have to be somewhat arbitrary. We likewise inspected the results of various clustering algorithms, but these reliably distinguished only the east from the west along the *jat* line – all of Stojkov's further divisions escaped the dull eye of the clustering algorithms.

The situation in the west is similar to that in the Rupian area. The MDS plot demonstrates that the Serbian transition zone, the northern and southern parts of the west, all of which Stojkov postulated, may indeed be distinguished when using aggregate pronunciation distance, but the borders are not linguistically prominent. It is not surprising that clustering fails to distinguish these areas reliably, even if one algorithm, WPGMA, was able to distinguish the Serbian transition zone Stojkov had postulated.

We noted above that most of the work presented here proceeds from the assumption that Levenshtein distance is a valid measure of the pronunciation differences found in dialects. Naturally this assumption may be questioned: for example, the built-in sensitivity to segment frequency in Levenshtein distance may be inappropriate. Ultimately, we think such questions must be settled by testing dialect speakers on their sensitivity to pronunciation differences. Computational measures of pronunciation differences may be modified in myriad and complicated ways. We have theoretical reasons for preferring the simple version of the measure we have applied here, but ultimately, we need to test our ideas against the social sensitivity of dialect speakers.

*University of Groningen*

## REFERENCES

Abbreviations:

BDA (*Bălgarski dialekten atlas*) - Stojkov, S. et al. (ed.) 1964-1981

OT (*Obobštavašt Tom*) - Kočev, I. et al. (ed.) 2001

Heeringa, W. 2004. *Measuring Dialect Pronunciation Differences using Levenshtein Distance*. Groningen: PhD thesis, University of Groningen.

Heeringa, W., P. Kleiweg, Ch. Gooskens, and J. Nerbonne. 2006. "Evaluation of String Distance Algorithms for Dialectology". In: *ACL-COLING 2006. Linguistics distances. Proceedings of the workshop*, edited by J. Nerbonne and E. Hinrichs:51-62. Sydney.

Kessler, B. 1995. "Computational dialectology in Irish Gaelic". *Proceedings of the 7th Conference of the European Chapter of the Association for Computational Linguistics*:60-67. Dublin: EACL.

Kočev, I. et al. (ed.). 2001. *Bălgarski dialekten atlas, obobštavašt tom I-III. Fonetika, akcentologija, leksika*. Sofija: Trud.

Kruskal, J. and M. Wish 1978. *Multidimensional Scaling*. London: Sage

- Legendre, P. and L. Legendre. 1998<sup>2</sup>. *Numerical Ecology*. Amsterdam: Elsevier.
- Levenshtein, V. 1965. "Binary codes capable of correcting deletions, insertions and reversals". *Doklady Akademii Nauk SSSR*, 163:845–848.
- Manning, C. and Schütze H. 1999. *Foundations of Statistical Natural Language Processing*. Cambridge: MIT Press.
- Prokić, J. and J. Nerbonne. 2009. "Recognizing groups among dialects". *International Journal of Humanities and Arts Computing, Special Issue on Language Variation*, edited by John Nerbonne, Charlotte Gooskens, Sebastian Kurschner, and Renée van Bezooijen.
- Prokić, J, J. Nerbonne, V. Zhobov, P. Osenova, K. Simov, T. Zastrow and E. Hinrichs. 2009. "The computational analysis of Bulgarian dialect pronunciation". *Serdica Journal of Computing* 3 (3): 269-298.
- Stojkov, S. 1962. *Bălgarska dijalektologija*. Sofija: Nauka i izkustvo.
- Stojkov, S. 1968<sup>2</sup>. *Bălgarska dijalektologija*. Sofija: Nauka i izkustvo.
- Stojkov, S. 1993<sup>3</sup>. *Bălgarska dijalektologija*. Sofija: Izdatelstvo na Bălgarskata akademija na naukite.
- Stojkov, S. 2002<sup>4</sup>. *Bălgarska dijalektologija*. Sofija: Prof. Marin Drinov.
- Stojkov, S. and M. Mladenov. 1969. "Proekt za ideografski dialekten rečnik na bălgarskija ezik". *Bălgarski ezik* 2:155-170.
- Stojkov, S. et al. (ed.). 1964-1981. *Bălgarski dialekten atlas I-IV*. Sofija: Izdatelstvo na Bălgarskata akademija na naukite.

## Appendix A

Here we present the 156 words that form the data set of the project. The forms in Cyrillic script represent the Standard Bulgarian words in their accepted orthography. The phonological notation used also refers to Standard Bulgarian. Phonetic details such as final devoicing or the effects of vowel reduction are not represented. Unless indicated otherwise, verb forms are in the present and in the first person singular; nouns, adjectives and participles are in the singular masculine (if applicable). If a verb form has an indication for person, it is a present form unless indicated otherwise.

аз /az/ 'I'	агне /agne/ 'lamb'	бели /beli/ 'white - pl'
берът /berɤt/ 'pick - 3 <sup>rd</sup> pl'	беше /beʃe/ 'be - past 3 <sup>rd</sup> sg'	бране /brane/ 'pick - verb. noun'
брашно /braʃno/ 'flour'	бързо /bɤrzo/ 'quickly'	бяхме /bɤxme/ 'be - past 1 <sup>st</sup> pl'
вежда /vezda/ 'eyebrow'	вече /vetʃe/ 'already'	вечер /vetʃer/ 'evening'
видях /vidɤx/ 'see - aor'	вие /vie/ 'you - 2 <sup>nd</sup> pl'	вино /vino/ 'wine'
влизам /vlizam/ 'enter'	вода /voda/ 'water'	вол /vol/ 'ox'
време /vreme/ 'time'	върх /vrɤx/ 'peak'	върщам /vrɤʃtam/ 'give back'
вчера /vtʃera/ 'yesterday'	във /vɤv/ 'in'	вълк /vɤlk/ 'wolf'

вълна /vɤlna/ 'wool'	вънка /vɤnka/ 'outside'	вътре /vɤtre/ 'inside'
вятър /vʲatɤr/ 'wind'	глава /glava/ 'head'	гладен /gladen/ 'hungry'
говедо /govedo/ 'bovine animal'	горе /gore/ 'upstairs'	гости /gosti/ 'guest - pl'
градът /gradɤt/ 'the city'	грозде /grozde/ 'grapes'	дадоха /dadoxa/ 'give - aor 3 <sup>rd</sup> pl'
две /dve/ 'two'	двор /dvor/ 'yard'	ден /den/ 'day'
дера /derɤ/ 'flay'	десет /deset/ 'ten'	дете /dete/ 'child'
джоб /dʒob/ 'pocket'	днес /dnes/ 'today'	добре /dobre/ 'well - adv'
долу /dolu/ 'downstairs'	дошъл /doʃɤl/ 'come - aor part'	дъжд /dɤʒd/ 'rain'
дълбок /dɤlbok/ 'deep'	дъно /dɤno/ 'bottom'	дърво /dɤrvo/ 'tree'
един /edin/ 'one - masc'	едно /edno/ 'one - neut'	език /ezik/ 'tongue'
ечемик /etʃemik/ 'barley'	желязо /ʒelʲazo/ 'iron'	жена /ʒena/ 'woman'
жив /ʒiv/ 'alive'	жълт /ʒɤlt/ 'yellow'	жътва /ʒɤtva/ 'harvest'
звезда /zvezda/ 'star'	здрав /zdrav/ 'healthy'	земя /zemʲa/ 'Earth'
зет /zet/ 'son/brother in law'	и /i/ 'she - dative'	им /im/ 'they - dative'
име /ime/ 'name'	камък /kamɤk/ 'stone'	ключ /kljuʃ/ 'key'
кое /koe/ 'which - neut'	кон /kon/ 'horse'	кръв /krɤv/ 'blood'
къде /kɤde/ 'where'	лесно /lesno/ 'easily'	леща /leʃta/ 'lentils'
майка /majka/ 'mother'	месец /mesets/ 'month'	месо /meso/ 'meat'
млякото /mlʲakoto/ 'the milk'	много /mnogo/ 'much, many'	мъж /mɤʒ/ 'man'
мъже /mɤʒe/ 'men'	мъжът /mɤʒɤt/ 'the man'	наше /naʃe/ 'our- neut'
неделя /nedelʲa/ 'Sunday'	неще /neʃte/ 'not want - 3 <sup>rd</sup> s'	нещо /neʃto/ 'something'
нея /neja/ 'she - accusative'	ние /nie/ 'we'	носят /nosʲat/ 'carry - 3 <sup>rd</sup> pl'
нощ /noʃt/ 'night'	няма /nʲama/ 'there is no'	овца /ovtsa/ 'sheep'
овце /ovtse/ 'sheep - pl'	овчар /ovʃar/ 'shepherd'	овчари /ovʃari/ 'shepherd - pl'
огън /ogɤn/ 'fire'	онези /onezi/ 'those'	орех /orex/ 'walnut'
пека /peka/ 'bake'	пепел /pepel/ 'ash'	петел /petel/ 'rooster'
петък /petɤk/ 'Friday'	плащам /plaʃtam/ 'pay'	понеделник /ponedelnik/ 'Monday'
пръч /prɤʃ/ 'billy - goat'	първият /pɤrvijət/ 'the first'	път /pɤt/ 'road'
пясък /pjasɤk/ 'sand'	река /reka/ 'river'	ръка /rɤka/ 'hand'
ръце /rɤtse/ 'hand - pl'	се /se/ 'oneself'	сега /sega/ 'now'
седя /sedʲa/ 'sit'	сестра /sestra/ 'sister'	сирене /sirene/ 'cheese'
сол /sol/ 'salt'	средата /sredata/ 'the middle'	сряда /srʲada/ 'Wednesday'
старец /starets/ 'old man'	страх /strax/ 'fear'	сух /sux/ 'dry'
събота /sɤbota/ 'Saturday'	сърп /sɤrp/ 'sickle'	със /sɤs/ 'with'
такъв /takɤv/ 'such'	твой /tvoj/ 'yours'	това /tova/ 'this - neut'

тогава /togava/ 'then'	тъмно /tɤmno/ 'dark - neut'	тънко /tɤnko/ 'thin - neut'
трева /treva/ 'grass'	утре /utre/ 'tomorrow'	ухо /uxo/ 'ear'
фурна /furna/ 'oven'	хляб /xɫab/ 'bread'	хоро /xoro/ 'chain dance'
хубав /xubav/ 'beautiful'	хубаво /xubavo/ 'beautiful - neut'	цял /tsʲal/ 'whole'
чакат /tʃakat/ 'wait - 3 <sup>rd</sup> pl'	червен /tʃerven/ 'red'	черен /tʃeren/ 'black'
череша /tʃereʃa/ 'cherry'	чета /tʃeta/ 'read'	чешма /tʃeʃma/ 'fountain'
човек /tʃovek/ 'human'	ще /ʃte/ 'will (all persons)'	я /ja/ 'she - accusative'
ябълка /jabɤlka/ 'apple'	ябълки /jabɤlki/ 'apple - pl'	яйце /jajtse/ 'egg'
яйца /jajtsa/ 'egg- pl'	ям /jam/ 'eat'	ядеш /jadeʃ/ 'eat - 2 <sup>nd</sup> sg'